Writing Books






SAMPLE UNIT

Suggessiul Milling INTERMED

Virginia Evans



UNIT 6 Describing People

1 Now at the photo, then listen to the recording and label the children with their names — Martin, Ravi and Alex. b) Listen to the recording again and match the personal qualities to the children's names. Write M (for Martin), R (for Ravi) and A (for Al Finally, use your answers and the photograph to describe each personal qualities to the children's names. Write M (for Martin), R (for Ravi) and A (for Al Finally, use your answers and the photograph to describe each personal qualities to the children's language of the personal qualities of the children's will be a part of the person should consist of: a) an introduction in which you give general information about the person, say when, where and how you first met them; b) a main body in which you describe their physical appearance, personal qualities and hobbies/interests. You start a new paragraph for each topic; c) a conclusion in which you write your comments and/or feelings about the personal qualities, you should use present tenses. When describing someone who is no long alive, or someone you knew a long time ago and you do not see any more, should use past tenses. Descriptions of people can be found in articles, letters, narratives, etc. The writing a particle for a magazine you should use comifered the particles and an articles for a magazine you should use comifered the particles and an articles for a magazine way should use comifered the particles and an articles for a magazine way should use comifered the particles and an articles for a magazine way should use comifered the personal particles, letters, narratives, etc. The writing articles for a magazine way should use comifered the particles and an articles for a magazine way should use comifered the particles and a comifered the personal particles and a comifered th	he ex). son. lying lities son. our, nger you liting you
are writing an article for a magazine, you should use semi-formal style and a porespectful tone.	name of the person when, where and how
2 Read the rubric and underline the key words, then answer the question The editor of your school magazine has requested articles for a special about friendship. You have been invited to write a short article about a friend of yours. Write your article describing the person's appear personality and hobbies/interests.	Main Body a close
Which of the following would you use? Tick (✓) or cross (✗) passive voice, colloquial language, abbreviations, linking word complex sentences	ds, physical appearance (facial features & clothes) Paragraph 3
What tenses should you mainly use? A past tenses B present tenses Which of the following people should you <i>not</i> describe and why?	personal qualities and justification(s)/examples
 A a historical figure C your best friend B a film star D your nursery school teacher In which paragraph should you say when, where and how you first met your formula in the paragraph should you include your comments and/or feelings about 	ut your
friend? 6 Which of the following main topics <i>must</i> you include? Tick (). A details about his/her school timetable	Conclusion Paragraph 5
B physical appearance & clothes C details about your friend's house B quantications E hobbies/interests F personality	comments & feelings about the person

3 a) Use the points below to complete the table, then make sentences about your family members.

fantastic sense of humour, sailing, painting, good-looking, immature, great sense of style, scuba diving, outgoing, olive skin, curly dark hair, casual clothes, friendly, wavy hair, pale complexion, rude, lazy, pointed nose, shoulder-length hair, tall, slim, of medium height, generous, popular, skiing, bossy, attractive, plump, rafting

		Topic	Main Points
	PARA 2	appearance	
MAIN BODY	PARA 3	personal qualities	
	PARA 4	hobbies/interests	

- e.g. My mother has a fantastic sense of humour. My brother likes sailing a lot.
- b) Read the article and label the paragraphs with the headings below, then replace the topic sentences with other appropriate ones.

hobbies/interests, name & when/where/how met, comments/feelings, physical appearance & clothes, personal qualities

A Close Friend by Jim White

Jacques has been my close friend for two years. I first met him on a school exchange trip to Calais, France. I asked him the way to the library and we started talking. We've been friends ever since.

Jacques is quite good-looking. He's tall and slim, with olive skin and curly dark hair. Like many French people, he has a great sense of style, so he always looks well-dressed even in casual clothes.

Jacques is very outgoing. He is always friendly and loves to have fun. He's got a fantastic sense of humour and he always makes me laugh. However, he can be a bit immature at times. For example, when he doesn't get what he wants, he acts childishly and stamps his feet.

Jacques is very keen on water sports. He likes sailing and he spends a lot of time on his boat. He enjoys scuba diving, too, and loves exploring life under the sea.

All in all, I'm glad to have Jacques as my friend. It's a pleasure to be with him and I really enjoy his company. I'm sure we'll always be close friends.

Para 1
name & when/
where/how met

Para 2

Para 3

Para 4

.....

Para 5

- When you describe someone's physical appearance you start with the general features (i.e. height, build, age) and move on to the more specific ones, such as hair, eyes, nose, etc. You can also add a description of the clothes the person likes to wear.
 - e.g. Laura is a tall, slim woman in her early twenties. She has got red hair, green eyes and freckles. She usually wears smart suits.
- When you describe someone's personal qualities you should support your description with examples and/or justifications.
 - e.g. Wayne is very shy. For example, he finds it difficult to make new friends.

You can also describe someone's personality through their **mannerisms** by:

- a) referring to the way they speak
- e.g. He speaks in a **soft voice** as if he were whispering.
- b) describing the gestures they use
- e.g.She constantly uses her hands when she speaks.
- c) mentioning a particular habit they have.
- e.g Jason always **bites his nails** when he is nervous.

Note: When you mention someone's negative qualities you should use mild language (seems to, can be rather, etc). For example, instead of saying Paul is lazy, it is better to say Paul can be rather lazy at times.

4 Read the article in 3b) again and circle the adjectives/ phrases used to describe Jacques' physical appearance and personality. Does Jacques have any negative qualities? Does the writer describe any of Jacques' mannerisms?

Conclusion

INKING WORDS AND PHRASES

To make your piece of writing more interesting, you can use a variety of linking words and phrases to join sentences or ideas together.

e.g. Joyce has got red hair. She's got freckles.

> Joyce has got red hair and freckles. David is a tall man. He is in his late forties.

> David is a tall man who is in his late forties.

Bridget is an attractive woman. She's got shoulder-length hair.

Bridget is an attractive woman with shoulder-length hair.

She is tall. She is thin.

She is both tall and thin.

- You can join descriptions of similar personal qualities by using in addition, also, and, moreover, etc.
- e.g. She is cheerful. She is always smiling. She always behaves politely.

She is cheerful and is always smiling. Moreover, she always behaves politely.

- · You can join descriptions of contrasting qualities by using but, on the other hand, however, nevertheless, etc
- e.g. He is clever and always does well at school. He can be bossy at times. He is clever and always does well at school. However, he can be bossy at times.
 - Fill in the gaps with the correct linking word/phrase from the list below.

and, but, with

1 Bob is a tall man in his late twenties dark hair and brown eyes. He has a beard he hasn't got a moustache. He likes wearing jeans, T-shirts trainers.

and, with, who

2 Jenny is a pretty child will soon be eight years old. She is quite tall for her age,long curly hair, big almond-shaped eyes a wide smile.

as well as, also, both

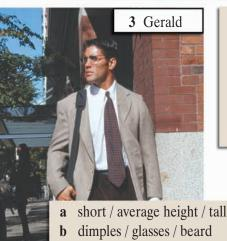
3 Helen is cheerful and friendly. She is polite kind-hearted. She never says a bad word about anyone.

however, and, also

- 4 Carl is very intelligent always gets fantastic marks in all his tests. He is creative and likes to write short stories., Carl is rather shy and feels uncomfortable speaking in front of a lot of people.
- 6 a) Look at the pictures and circle the correct item, as in the example.



- Mr Roberts
 - a slim / medium / heavy build
 - **b** young / middle-aged / elderly
 - c scar / beard / moustache



a early teens / early thirties / late forties

- **b** wavy / curly / straight hair
- c fair / pale / dark complexion



- dimples / glasses / beard
- sportswear / business clothes / casually dressed



5 Julie

- tanned / pale / olive skin
- friendly / aggressive / rude expression

b)	Describe	the	peo	ple	in	the
	pictures	usin	g a	vai	iety	of
	structure	s and	l linl	king	wo	rds

small nose.

1 Susie has dark hair, brown eyes and a

7 Match the adjectives to their justifications. Then, use your answers to talk about your friends and/or relatives, as in the example.

20. 62	Adje	ctive	S
1	generous	7	impatient
2	talkative	8	popular
3	energetic	9	cheerful
4	intelligent	10	lazy
5	bossy	11	well-dressed
6	rude	12	selfish

Justifications always buys family presents b doesn't like working always tells people what to do c d wears smart clothes e isn't polite to other people does well at school is very active g cares only about him/herself h never stops chatting hates waiting for anything always smiles k is liked by everyone

My sister is a generous person who always buys her family presents.

8 Complete these descriptions using the adjectives in the list. moody, energetic, generous, cheerful, lazy, impatient, aggressive, selfish

l	Tom is
	flowers and gifts for the children.
2	Susan is
	shouting and bangs her fist on the table.
3	Paul is
	constantly looks at his watch.
1	Alison is
	enthusiastic about everything.
5	My aunt Betty is
	and smiles a lot.
6	Rick is
	sports. He would rather sit around and watch TV all day.
7	Angela is
	with other children.
3	Wanda is

Read the paragraphs below and cross out the unnecessary words, as in the example. What is each paragraph about? How does the writer



Megan is a very cheerful and little girl who is always happy and smiling. However, she can to be a bit shy at times. Whenever she will meets new people she blushes then looks down at the floor.

next she is sad and won't talk to anyone.

Megan loves doing the puzzles.

Nothing makes her the happier than spending much hours putting the pieces of a jigsaw puzzle together.

1	and	
_	uiiu	

2	•••	 •	•	• •	•	•	•	•	•	•	•	•	•	•	•	•	•	•	•	•	•	•	•	•	•	•		
3																												

4	•••••	
5		

6

- **10** Read the topic sentences, then write appropriate supporting sentences, as in the example.
- **e.g.** My grandmother is a very kind-hearted person.

She cares about everyone she meets, and she is always ready to help someone in trouble.

1	Our teacher is quite handsome.
2	I like my five-year-old cousin, but
	he can be very naughty.
3	My friend, Jackie, is very intelligent.
	my mend, vacane, is very interngent.
4	My neighbour, Mrs Gray, takes
	good care of herself.
_	My sister's friend Simon layer
5	My sister's friend, Simon, loves adventure and dangerous sports.
	adventure and dangerous sports.



11 a) Read the rubric and underline the key words. Then, read the composition and put the paragraphs into the correct order.

Your teacher has asked you to write a composition describing a person who once helped you. Write your **composition**, describing the person's appearance, personal qualities, mannerisms and hobbies/interests.



ago. I was there on holiday, but had become seriously ill. Ruth was the patient in the next bed. She not only kept me company the whole time I was in hospital, but also visited me for many weeks after she recovered from her own illness.

When I returned to England, we kept in touch by letter. Then, about a year ago, Ruth got a new job and moved to another part of Australia. Sadly, we have lost touch with each other, but I will never forget her kindness and help.

Ruth had a quiet but very friendly nature. She was generous as well as kind-hearted. Whenever she visited me she always brought flowers and chocolates. She talked in a low voice because she was rather shy. She also blushed very easily, although she had a great sense of humour.

E Ruth was pretty. She was tall, fairly slim and in her mid-teens then. She had a small pretty face, with smiling eyes and long straight brown hair. She liked to dress casually in bright, colourful clothes which matched her sunny personality.

- b) Have all the points in the rubric been included in the composition?
- c) Which tenses have been used? Why?
- d) Underline the linking words/ phrases used in the main body paragraphs.
- e) What mannerisms does the writer describe in the composition?
- f) Underline the topic sentences and replace them with the ones below.
- 1 Ruth's favourite pastime was reading.
- 2 Ruth was a gentle and affectionate person.
- 3 Ruth was quite attractive.
- **12** Read the rubric and underline the key words, then answer the questions.
 - You have seen the following advertisement in your local newspaper:



Write your **article** describing his/ her appearance, personal qualities and/or mannerisms and hobbies/interests. (120 -180 words)

- a) Which of the following people would *not* be a suitable subject for this article?
 - i) a school friend ii) a relative iii) someone you work with
- b) What style should you use?
- c) Which tenses should you use? Why?
- d) Read the following topics and decide which ones you would include in your article. Then use them to complete the plan below, as in the example.
- the person's address
- his/her hobbies/interests
- description of his/her appearance
- description of his/her job
- name, when/where/how met
- your comments/feelings
- description of the person's house
- description of his/her personality/ mannerisms

		Main topics/points
∟u0	F	name: Julia Stevens
-Introduction -	Para 1	when met: 2 years ago
Intro	Pa	where met: at work
		how met: while having a lunch break in the canteen
	7	
	Para	
>		
Main Body	Para 3	
Main	Pa	
	4	
	Para 4	
JISIC	Para 5	
Conclusion	Pa	

Read the rubric in Ex. 12 again and write your article (120-180 words). Use the plan and your answers from Ex. 12 to help you.

Successful Writing INTERNIED INTERNIED

Successful Writing Intermediate provides a thorough preparation for the different types of writing necessary for students at intermediate level. The book prepares students to write all types of composition, including descriptive, discursive, narrative, reports, articles, letters, emails, transactional letters/emails and reviews. Each unit starts with a listening activity to stimulate the students' interest. The lead-in is followed by theory, plans and full-length model compositions which help students produce successful pieces of writing. The Revision and Extension section includes a full range of composition types for students to analyse.

Successful Writing Intermediate is accompanied by a separate **Teacher's book** and audio CD.

Components

Successful Writing Intermediate
Successful Writing Intermediate Teacher's Book
Class Audio CD



SAMPLE UNIT

Suggessiul Writing UPPER-MITTER

Virginia Evans





Successful Writing Upper-Intermediate provides a thorough preparation for the different types of writing necessary for students at upper-intermediate level. The book also focuses on the needs of students wishing to sit the Cambridge FCE examination and prepares students to write all types of composition, including descriptive, argumentative, discursive, narrative, reports, articles, letters, transactional letters and reviews.

Each unit starts with listening to stimulate the students' interest. The lead-in is followed by theory, plans and full-length model compositions which help students produce successful pieces of writing.

Successful Writing Upper-Intermediate is accompanied by a separate **Teacher's book** and an audio CD.

Components

Successful Writing Upper-Intermediate Successful Writing Upper-Intermediate Teacher's Book Class Audio CD



UNIT 6 Narratives - Stories

The pictures below are from a story entitled "Rescued!" Try to put them in the correct order, then listen to the cassette and check your answers. Finally, retell the story in your own words.











- A narrative can be written in the first or the third person and describes a series of events, either imaginary or based on your own experience. A good narrative should consist of:
- a) an introduction in which you set the scene (people involved, time, place) in an interesting way to catch the reader's attention and make him/her want to continue reading your story;
- a main body consisting of two or more paragraphs in which you develop your story; and
- c) a conclusion in which you can refer to people's feelings, comments and reactions or consequences. The more unpredictable your conclusion is, the longer-lasting the impression it will make on the reader.

This type of writing can be found in novels, articles, witness statements, etc.

Points to consider

- You should never start writing your story before you have decided on a plot.
- Sequence of events is very important. Use time words such as: at first, before, until, while, during, then, after, finally, etc.
- Use of various adjectives (disgusted, exhilarating, etc.) and adverbs (fearlessly, surprisingly, etc.) to describe feelings and actions, as well as use of direct speech and a variety of verbs, will make your story more exciting to read.
- Be careful with the tenses you choose. You can use Past Continuous to set the scene (e.g. It was raining hard and the wind was blowing as Jonathan drove towards the small cottage.), Past Simple to describe the main events of the story. (e.g. Jonathan opened the garden gate and went through the garden towards the front door. He knocked on the door but there was no answer.) or Past Perfect to give the background of the story (e.g. Jonathan had been planning to visit the old cottage for months before he was able to do so). Present and past participles can also be used. e.g. Startled, he went round the house towards the back door.
- Descriptions of people, places, objects or events and descriptive techniques can be used in a narrative when you want to emphasise specific parts of your narration.

Introduction

Paragraph I Set the scene (who — where — when — what)

Main Body

Paragraphs 2 - 4

Development

(describe incidents leading up to the main event and the event itself in detail)

Conclusion

Final Paragraph

End the story

(refer to moods, consequences, people's reactions, feelings, comments)


Read the model below, which begins with the words "Sleep tight, Scottie,"... and write down the topic of each paragraph. In which person is the story written? Underline the parts of the story where descriptive techniques are employed. Underline the time words, adjectives, adverbs and direct speech. Has the writer used a variety of adjectives and adverbs, or are the same words used several times?

set the scene (Scottie in bed ball of light enters his room) "Sleep tight, Scottie," his mother said as she kissed him goodnight and turned off the light. As soon as she had closed the door behind her, Scott was fast asleep. He was completely exhausted after spending the whole afternoon assembling his new train set and then watching it go around the tracks and through the tunnels. Suddenly, a ball of brilliant yellow light shot past the window. Scott woke with a start when the ball entered his room. The light was so bright that he had to shut his eyes.

When he opened them, he saw a strange, little man, about a foot tall, with orange skin and huge blue eyes. Scott, not the least bit frightened, said in a friendly voice, "Hello, I'm Scott. Who are you?" The miniature man said nothing, but picked up a battery from the untidy heap of toys on the floor. He started running around the room, pointing urgently at the rest of Scott's toys. "What do you want?" asked Scott, who was puzzled.

The man began shaking the battery frantically, and Scott realised that that was what he wanted. Scott opened all his toys, took out the batteries and piled them on the floor. Immediately gathering up all the batteries, the little man leapt onto the window sill, smiled warmly at Scott and disappeared.

When Scott woke up the next morning, he thought about his unusual dream. He stared at his train set before jumping out of bed and trying to switch it on. Nothing happened. Then Scott realised that it had no batteries ... and there were no batteries in any of his other toys, either.



Which of the following beginnings and endings are more interesting? Why?

Techniques to begin or end a story

A good beginning is as important as a good ending. A good beginning should make your reader want to go on with your story. A good ending will make your reader feel satisfied.

You can start your story by:

- a. describing weather, surroundings, people, etc. using the senses
- b. using direct speech
- c. asking a rhetorical question (a question which expects no answer)
- d. creating mystery or suspense
- e. referring to your feelings or moods
- f. addressing the reader directly

You can end your story by:

- a. using direct speech
- b. referring to your feelings or moods
- c. describing people's reactions to the events developed in the main body
- d. creating mystery or suspense
- e. asking a rhetorical question

Note that more than one technique can be used in the beginning or ending of your story.

BEGINNINGS ...

- A I woke up and got out of bed. I had a shower, ate breakfast and left.
- B Bright morning sunlight shone through my bedroom window when I woke. I lay there lazily for a few minutes, then jumped out of bed and stepped under the hot water of the shower. The smell of coffee drifted through from the kitchen.

...ENDINGS

- A Exhausted and soaked to the skin, I slammed the front door behind me. I threw myself onto my bed, stared into the darkness and thought bitterly, "Why me?"
- **B** At last I was home again, and soon went to bed. It had been a tiring day.

4 Read the main body of the story below, as well as the different beginnings and endings. Refer back to the theory box on page 28 and decide which techniques have been used in each of the beginnings and endings.

b

1 "Oh gosh, look at the time!" gasped my flatmate Caroline as she nudged me awake. We gathered up our books and sleepily made our way to the library car park.

2 It was a damp, chilly night when Caroline and I eventually left the library. As soon as I stepped outside I shivered, feeling that something strange was about to happen.

3 You know those spring nights that are still really cold and damp? Well, I'll tell you what happened to my friend Caroline and me, on a night just like that.

We had been studying in the library for hours and we just wanted to get home and go to sleep. Normally, I would take the long way home, to avoid driving past the old Bradford estate. However, that night I was so exhausted that I forgot all about it. Before I knew it, we found ourselves driving down the long, winding road which goes past the estate. Since it was pitch dark and my headlights could barely cut through the thick fog, I was driving fairly slowly. The silence was broken as we heard a tapping sound coming from the darkness ahead.

Suddenly, an elderly man dressed in a black suit appeared at the side of the road, limping along with a wooden cane. He turned and faced us, and began to approach the car. His wrinkled face, piercing dark eyes and toothless grin gave him a horrifying appearance. We quickly locked all the doors and kept driving. The old man tried to block our path by stepping out in front of the car, but I swerved and sped off.

B Safe at home, we decided we had probably imagined the whole thing. The next morning, however, as we opened the front door to leave for the college, we both froze with shock. There, propped up against the wall, was a long wooden cane.

2 The next day in class, our professor showed us some slides of the town's early founders. He clicked his slide machine to the next picture — and guess whose face flashed onto the screen?

3 The next day I told my professor what had happened, and to my surprise his eyes filled with tears. "The man you've described was my father," he mumbled. "He died at that place twenty years ago."

Match the beginnings with the endings. Which techniques have been applied? Which pair is not very successful? Rewrite this pair, applying the techniques mentioned before.

BEGINNINGS...

- 1 It was very late. John couldn't see because it was dark. He was afraid.
- 2 The snow lay like frosty icing on a Christmas cake, its crisp, new whiteness covering the garden like a soft fluffy blanket. It was still snowing, frozen crystals falling gently from the heavy grey sky.
- Why is it that the most important changes in our lives happen when we least expect them to? My life had settled into a comfortable, satisfying routine when suddenly everything changed.

...ENDINGS

- A Looking back at what happened I always feel a sense of wonder and awe. But then again, life's like that, isn't it?
- **B** John ran out of the house. There was a policeman outside. John felt safe.
- C We all felt a deep sense of loss when the last traces of the snow had melted away, realising what a special gift we'd been given and how much fun and laughter it had brought us. It had been such a fleeting visit, but one we weren't likely to forget for a very long time

Before you start writing your story it is absolutely necessary to plan it. This means that you should decide on a plot line and then start developing it. You can link the events with time words such as: **first**, **until**, **when**, **before**, **after**, **eventually**, **at once**, **finally**, etc.

- **6** Read the following short texts and fill the gaps with linking words or phrases from the lists below.
 - A as soon as, at last, immediately, meanwhile, then, when, while

The aeroplane had only been in the air for about twenty minutes
1) suddenly it began to dive towards the ground. 2)
the passengers began to panic. 3) the flight attendants realised
what was happening, they did their best to calm everyone down
4) the plane continued to lose altitude.
5), in the cockpit, the pilot was struggling to control the plane
6) it righted itself and he sighed with relief. The flight
7) continued without any further problems.

B after, before, finally, since, then, when

There had never been a storm like it 1) – at least not
2) the great flood in 1962. Kevin was trying to steer his car through
the pouring rain 3) all of a sudden his car stopped. The engine
continued to run for a few seconds, 4) coughed twice and fell silent.
Reluctantly, Kevin got out of his car and watched it sink slowly into the mud
at the side of the road. 5) staring at his useless car for a few minutes,
he 6) stuck his hands into his pockets, bent his head and began the

Now number the events below in the order in which they happened.

Plot line A	Plot line B
The passengers panicked.	The car stopped.
The pilot managed to control the plane.	Kevin walked away.
The aeroplane started falling.	The car sank in the mud.
The flight continued.	Kevin got out of the car.
The flight attendants calmed the passengers	Kevin was driving in the rain.

- **7** Decide on various plot lines for the following sentences which end stories.
 - **a.** It was the worst flight I had ever experienced.
 - **b.** I would never go back there again.
 - c. "You're fired!" he shouted.

8 Read the beginning and ending of the following story, then look at the pictures and decide on the events you will describe in the main body, listing them in chronological order. Then, using this list, write the missing main body.





James co	uldn't	believe	his	eyes.	He
checked th	ie figur	es again,	hop	ing he	had
made a m	istake.	£20,000	in d	ebt! W	√hat
could he d	o?				

Early one morning, three months later, out of work and bankrupt, Joe left his flat carrying a black case. He made his way to the local underground station, found a sheltered spot and laid a hat on the ground. He then took his shiny saxophone out of its case and began to play.

long walk home.

Avoid using simplistic adjectives or adverbs (e.g. good, bad, nice, well, etc.) as these will make your composition sound uninteresting. Try to use more sophisticated adjectives or adverbs (e.g. luxurious, extravagant, threateningly, etc.) which will make your composition more exciting to read. A variety of verbs (e.g. murmur, whisper, mutter instead of "say") will make your story more lively. e.g. "Hide it," he murmured and put a small box into my hand. (instead of 'said') She was wandering the streets aimlessly, trying to make a decision. (instead of 'walking')

9 The following adjectives or adverbs can be used instead of other simplistic ones. Put them into the correct box. Can you think of any more words?


absolutely, delightful, enormous, entirely, horrible, massive, miniature, microscopic, superb, terrific, thoroughly, horrifying, extremely, gigantic, tiny, nasty, disgusting, huge, terrible, wonderful, unpleasant, fabulous

BIG	
SMALL	
VERY	
BAD	
GOOD/NICE	

Now replace the words in bold in the following paragraphs with suitable words from the boxes above.

- The 1) big old castle stood at the top of a(n) 2) big mountain in the middle of a(n) 3) big forest. I was 4) very terrified as I approached and jumped with fright when I heard a(n) 5) bad scream from the direction of the castle. My heart was in my mouth as I knocked on the 6) big front door, and the sound of 7) small scurrying feet behind the door made me imagine 8) big, 9) bad of 7) small scurrying feet behind the door made me imagine 8) big, 9) bad rats running away to hide. I wanted to run away, too, but I was 10) very exhausted, and had to find somewhere to sleep for the night.
 - It was a(n) 1) nice evening, and after a(n) 2) nice sunset the stars were a million 3) small points of light in the sky. "A(n) 4) nice end to a(n) 5) very 6) nice day," Brian thought to himself; and after the 7) bad week which had just nice day," Brian thought to breathe a(n) 9) big sigh of relief and put the passed, he was 8) very pleased to breathe a(n) 9) big sigh of relief and put the 10) bad memories behind him.

- 10 The adverbs below describe the way a person might speak or act. Explain what each adverb means, then choose suitable words from the list to complete the sentences.
 - sarcastically, angrily, threateningly, frantically, hurriedly, miserably, confidently, suddenly, urgently, nervously, patiently, calmly
- 1 The woman on the third-floor balcony of the burning building waved her arms to attract the fireman's attention.
- 2 "Get out of here!" Bill shouted, his face turning red.
- 3 "My dog has run away!" the little girl sobbed
- 4, without any warning, her guide spun round and held a knife to her throat.
- 6 She gathered her papers together and rushed off to the meeting, which had already begun.
- 8 "Don't worry, I'll kill the dragon," the knight said to the king.



11 Put the following verbs into the correct boxes. Try to think of further words to add to each box. Now use suitable words from the boxes to complete the following sentences.

gaze - dash - giggle - hiss - murmur - peer - stroll - wander - yell - sigh - chuckle - mutter - peep - moan - shriek - grin - whisper - exclaim - rush

Walk/Run	•••••	Say	
dash		••••••	
•••••	•••••	••••••	•••••
•••••	•••••	•••••	•••••
Look		Smile/Laugh	
•••••			
•••••	•••••		•••••

WALK/RUN

- 1 We lazily along the waterfront, enjoying the warm sunshine as we watched the fishermen mending their nets.
- 2 At the sound of the doorbell she eagerly to the front door, excited to be meeting him again after so many years.

SAY

- 3 "Stupid old fool!" he angrily to himself, pushing rudely past the elderly man limping down the steps.
- **4** "Oh, well," Jill "perhaps it doesn't really matter but I wish you'd asked me first before telling everyone about it."
- 5 "Don't look round now, but I'm sure that man sitting behind us is the escaped prisoner I was reading about in the paper," Inervously to John.
- 6 "Help!" Karen hysterically. "Somebody help me!"

LOOK

- 7 The couple lovingly into each other's eyes, completely unaware of the people hurrying past.
- **8** Kevin through the windscreen, hardly able to see where he was going in the pouring rain.

SMILE/LAUGH

- **9** David cheerfully as he waved to the crowd, accepting their applause for the magnificent race he had run.
- 10 Sally and Lynne with embarrassment when the two boys crossed the room and asked them to dance.

12 Rewrite the short paragraphs replacing the words in bold using words from Ex. 11 as in the example.



- 1 "Here he comes!" said Carla, looking anxiously through the sunlit blinds. "And he's got a parcel!" The postman was smiling as he walked up the path.
 - e.g. "Here he comes!" **shrieked**Carla, **peering** anxiously through
 the sunlit blinds.
- 2 "The plane is going to crash," said Steve. Everyone in the air traffic control room looked at him. Steve ran back to his monitor and put on his headset. "Why on earth don't they answer?" he said. "I'm afraid there's nothing we can do to help them now," he said.



Use of the senses (sight, smell, touch, hearing, taste) to set the scene or describe people, places, events or objects involved in your story helps to increase the reader's interest.

13 Underline the words or phrases which are used to describe senses. What sense does each refer to?

1 Maitland staggered across the road, hardly aware of the hooting cars and



foul-smelling exhaust fumes. The cut on his arm was burning, his head was throbbing with pain, and the salty taste of blood filled his mouth. A police car screeched around the corner, siren wailing and lights flashing, and Maitland dashed into a dark doorway.

2 It was a hot, lazy afternoon and, from where I sat on the shady verandah, I could see the purple mountains in the distance. The

fragrant flowers around me blazed with colour as, sipping my sharply sweet lemonade, I listened to the gentle hum of crickets and twittering of birds. A soft, cool breeze brushed my skin while I enjoyed the smell of the rich earth. Suddenly, a familiar, annoying buzz sounded in my ear.



14 Look at the following list of verbs, all of which refer to sounds and light, and fill in the correct verbs in the gaps below. Some verbs may be used more than once. Which of these could be used in a story entitled "A Haunted House"?

bang, crackle, creak, flash, flicker, hoot, howl, pound, rattle, rumble, roar, rustle, twinkle, wail

1	leaves/paper	8	sirens/cats
	wind/wolves		
	chains		
	stars		
	lions/crowd/fire		
	thunder/lorries		
1	waves/rock music/heart	14	lighthing

15 Look at the pictures, and decide on the plot line of the story. Then, using words from Ex. 9 - 14 write a story entitled "The Haunted House."



16 Read the story below. The paragraphs are in the wrong order, and the story has no punctuation. Number the paragraphs in their correct order, and punctuate them, then underline the phrases which are used to describe the senses as well as the time words.

The most exciting experience of my life

A as soon as we had started the long walk back we heard a low growling sound coming from the trees



in front of us we stood frozen with fear meanwhile the growls grew louder and then the leaves parted to reveal two very hungry looking lions the lions prepared to spring the moment they leapt into the air we threw ourselves to the ground the lions sailed over our heads and plunged into the narrow valley

B have you ever wished that your holidays were more exciting 1 certainly had until my experience on the first day of a photo safari holiday i took with my friend howard last june

C as we shakily made our way back to the camp we couldn't believe what a lucky escape we had had howard wiped the sweat from his forehead and said maybe its time to go back to good old fashioned beach holidays

D we had been walking through the undergrowth for some time when our guide suddenly stopped in his tracks directly in front of us was a narrow valley almost hidden by creepers and leaves phew that was close said howard i suppose we'll have to turn back now

E the morning sun was blazing as we set out on our first trip into the jungle a guide led howard and me into what we hoped would be a day of successful photography

17 Read the sentences, then listen to the story on the cassette and put the events into the correct order. Finally, retell the story in your own words.



Crime doesn't pay

- A They got out of the car and walked towards the cabin.
- B Sarah heard someone open the front door of her house.
- The man carried Sarah into the empty cabin.
- D Sarah tried to escape through the window.
- E The man was caught.
- The man drove Sarah to a wooded mountainside.
- G Sarah stole the money and hid it in her wardrobe.
- H Sarah collapsed onto the icy snow.
- A man entered Sarah's room and forced her out of the house into his car.

When writing a narrative you can use flashback narration. This means you can start your story at a certain point in time (often a very exciting moment), then go back in time and describe events which happened before this time (usually in Past Perfect), lead the reader up to the specified time, then go on with your story and bring it to a conclusion.

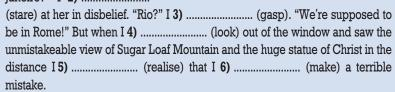
18 Read the story and put the verbs into the correct tenses.

A flight to remember

The wheels of the jet screeched briefly as they

1) (hit) the runway, waking me from a long pleas-ant sleep.

"Well, we're here," smiled the woman sitting next to me, "Is this your first visit to Rio de Janeiro?" I 2)



Eventually, after I 13) (explain) my embarrassing situation to the airport officials, I was finally put on a flight to my original destination — Rome. Needless to say, I 14) (not/sleep) a wink during that flight!

Now look at the list of events as they appeared in the story above and put them into the correct chronological order. Retell the story without using flashback narration.

- A The plane landed.
- B I woke up.
- C A fellow passenger said we were in Rio.
- D I arrived at the airport.
- E I checked in.
- F I rushed to Gate 12.
- G I took my seat on the plane.
- H I fell asleep.
- I read my boarding pass carefully.
- I explained my situation to the airport officials.
- I was put on a flight to Rome.



19 Read the following story which begins with the words "Someone from the hospital called; it sounded urgent." and correct the mistakes. Write S for spelling, WO for word order, WW for wrong word, G for grammar or P for punctuation.

G wait

"Someone from the hospital called; it sounded urgent. It's your wife. Maybe you should ..." Paul didn't waited for the secretary to finish.

He turned pale and broke into a cold sweat, then did his way hurriedly back to the car park, jumped into his car and drived crazily through the slow traffic. He hard noticed the honking of horns, the screeching of breaks or the other drivers yelling furiously at him. "Please, please let her be all right," he kept saying to himself.

Minutes later, the doors of the emergency department opened and he found him in the cold reception lounge. He pushed to the front of the queue and asked for his wife. the receptionist patiently scanned the computer screen and then directed him to Room 12. Without to thanking her, he dashed for the lift. Heart pounding, Paul his eyes closed for a moment, praying. He dreaded what he was about to find.

The door opened onto a dimly lighted corridor. Paul walked towards Room 12 and nervous pushed the door open. She was laying in bed, exhausting. She sleepily opened her eyes and murmured, "hello, darling. Sory I couldn't wait. Its a boy."

- **20** Read the notes below for a story entitled "*The Visitors*", put them into the correct chronological order, then tell the story. Now, change the order of the notes to make use of flashback narration. Which note will you start your story with? Write your story using flashback narration.
- A Doorbell rang Ruth ... with 3 children and a dog!
- B Finally, 2 weeks later, Ruth said they were going.
- C First night, I slept on sofa; children played loud music on radio all night.
- D Phone call from friend, Ruth wanted to stay with me "for a few days".
- E Will never invite old friends to stay again and don't want to see Ruth again for another fifteen years.
- F Came home from work next day garden destroyed, window broken, furniture covered in marmalade.
- G Waved goodbye, closed door behind me relieved to be alone again.
- H Last time I saw Ruth was fifteen years ago; thought how nice it would be to spend a few days together.

Revision Box

Mark the statements True or False justifying your answers.
A story cannot begin with direct speech.
Time words should be used in stories.
Stories should not combine description and narration.
Use of the senses to set the scene should be avoided.
Punctuation and paragraph planning are essential in stories.

6 Sequence of events is not

7 You can narrate a story by

8 When writing a story, past

tenses should be used.

important in stories.

moving back in time.

- Read the following topics, decide on the plot line, then write any of them in 120 180 words.
 - 1 You have decided to enter a short story competition. You should write a story ending with the words: "It was only then that I realised they had mistaken me for someone else."
 - 2 A magazine is running a competition for the best short story starting with the words: "Who can this man be?" Sheila wondered as she looked at the stranger standing at the front door."
 - 3 A magazine is running a competition for the best short story entitled "A Disastrous Evening". Write your story.

SAIMPLE UNIT

Successful Writing PROFICE

Virginia Evans



UNIT 2 Describing Places/Buildings

1 You will hear a man talking to a travel agent about a city he finally decides to visit. Read the table then listen to the tape and tick the information mentioned. Finally, use the table to talk about the city described.

name:	Athens Dublin Edinburgh
location:	Greece Ireland Scotland
reason for visiting:	holiday business
sights:	castle Royal Palace St Patrick's Cathedral
free-time activities:	pubs museums theatres cinemas cafés parks funfairs bistros
recommendation:	highly recommended expensive boring



- a) an introduction giving brief information about the name and location of the place/building and stating the reason for choosing to write about it (e.g. What it is famous for, what makes it so special, etc.)
- b) a main body giving both general and specific details about the place/building usually moving from the general features to specific ones. i) when you describe a place you should give the overall impression by referring to landscape, buildings, landmarks, etc, and particular details (sights to see, places to go, things to do) ii) when you describe a building you should write about its surroundings (e.g. situated in Oxford Street ...), then give a detailed description of its exterior and interior; and,
- c) a conclusion in which you express your feelings or opinion concerning the subject or give a recommendation.
- You may also be asked to explain why a particular place is important to you, popular, etc. Note that the number and length of paragraphs varies depending on the topic.
- Descriptions of places/buildings may be included in several other types of writing tasks, such as stories, assessment reports, articles, brochures, letters and magazine articles.

Points to Consider

- Descriptions of places/buildings may include: factual information such as age, size, colour, materials, etc (e.g. The temple, with 10-metre tall marble columns, was built in 800 BC.), details relating to the senses (sight, hearing, smell, touch, taste) to suggest mood and atmosphere (e.g. Visitors' footsteps on the worn stone floors echo through the cool, dark corridors, disturbing the tranquil silence.), opinions/impressions of the place or building (e.g. Tourists are fascinated by its air of mystery.)
- Each aspect of the description should be presented in a separate paragraph beginning with a clear topic sentence.
- The use of descriptive vocabulary (e.g. exquisite, exclusive, towering, etc), a variety
 of linking words and structures as well as narrative techniques will make your writing
 more interesting.
- Present tenses are normally used when describing a place for a tourist brochure or a magazine article. Past tenses are normally used when describing a visit to a place/building. First and second conditionals (will/would) can be used when you describe your ideal city/house, etc. Note that when we give factual information about a place or building this is normally given using Present tenses. (e.g. I flew to Madrid last Monday. Madrid is situated in the central point of the Iberian peninsula with a population of about 3,000,000.)



Introduction

Paragraph 1

name/location/population of the place, reason for choosing the place

Main Body

Paragraphs 2 - 3

general features and particular details

(**place:** surroundings, sights, facilities, free-time activities

building: surroundings, detailed description of exterior/interior)

Paragraphs 4 - 5

explanation and example/justification

Conclusion

Final Paragraph

comments/feelings and/ or a recommendation **2** Read the model below and fill in the plan on the right. Then, look at the highlighted adjective-noun combinations, close your books and try to remember as many of them as possible.

Describe a large, busy city

Built around a small peninsula in the south east of China, Hong Kong, now one of the most densely populated places on earth, is a city of extreme contrasts, where East meets West, and the latest technology is equally as important as ancient customs are.

The streets of Hong Kong are a frenzy of activity and **deafening noise**. The roads are congested with vehicles, from **sparkling limousines** to dusty rickshaws, while **countless hordes** of people stream past on the pavements, and in the crowded narrow alleyways, the senses of the pedestrian are bombarded with a **bewildering variety** of **exotic sights** and smells. In contrast, not far from the **chaotic, cramped city centre** lie parks with **cool streams**, shrines and **chirping birds**. Meanwhile, **tranquil mountains** form a breathtaking backdrop to the **towering skyscrapers** of steel and concrete packed closely around the harbour, where huge modern ships float alongside little Chinese junks.

Below the **bright neon lights**, garishly advertising every brand name conceivable, visitors will find an endless variety of shops and restaurants competing for space on Hong Kong's **manic streets**. You can buy anything here, ranging from state-of-the-art computer technology to hand-made silk suits. There are also fish and bird markets all over the city, where heaps of **gleaming silver fish** can be found displayed next to **brilliantly-coloured squawking parrots**. Tourists and locals alike flock to the Jade Market, hidden on a side street, with its intricately-carved pieces depicting Chinese icons, Buddhas and dragons made of smooth green stone. For food, Hong Kong is second to none, as it offers a wide choice of dishes in all sorts of eating establishments. The city's nightlife, like its shops and restaurants, caters for all tastes, whether you are searching for the opportunity to serenade your loved one in a karaoke bar or are simply after a beer and a bit of dancing.

Perhaps the strangest thing about Hong Kong is the way all of its dramatically contrasting features co-exist so harmoniously. However, unless you witness it for yourself, you will never know what a pleasant atmosphere this creates. So, for an unforgettably unique experience, try Hong Kong — you won't regret it.



	• Introduction
loca	ation, population, reason
	• Main Body
	The state of the s
• gen	<u>eral features</u>
• pai	ticular details
	• Conclusion

Location Verbs and Prepositions

- There are a number of verbs used to describe the location and/or surroundings of a place. These may explain **position** (e.g. the old house is situated next to/is surrounded by ..); they may also give some suggestion of **movement** (e.g. the road leads up to/winds past ...) and/or action (e.g. the statue towers above/stands at the top of ...).
- These verbs are naturally used with prepositions and prepositional/ adverbial phrases (e.g. leads up to winds past - stands at the top of , etc).

3 Fill in the gaps with words from the list below: Use the words only once. stretch out, is set in, winds through, nestles at, is perched on, curves around, sprawl out, is located in, slopes down to

1	The small house, which	the centre of town,
	is packed with antiques.	
2	The narrow country lane	the wooded valley.
3	The steep hillside	the seashore.
4	The hotel	the towering Welsh mountains.
5	The river	the base of the mountain.
6	The plains	in every direction.
		precariously a clifftop.
8	The suburbs	into the countryside.
9	A tiny village	the foot of the high mountain.

4 Read the following description. Fill in each of the gaps with a suitable preposition or adverb and circle each of the 'location' verbs.



Participles & Relative Clauses

Short sentences with the same subject may be joined with **participles** (-ing/-ed) or **relative pronouns** (who/which/whose).

The cottage stands at the top of a cliff. It faces out to sea.

The cottage, **which stands** at the top of a cliff, faces out to sea.

The cottage, **standing** at the top of a cliff, faces out to sea.

The farmhouse was built in 1850. It is surrounded by fields.

The farmhouse, [which was] built in 1850, is surrounded by fields.

The participial clause is often put at the beginning of the sentence:

Standing at the top of a cliff, the cottage <u>faces</u> out to sea. **Built** in 1850, the farmhouse <u>is</u> surrounded by fields.

Note how the meaning of the sentence changes when two sentences with different subjects are joined with a participle.

- ① Tourists walk through the streets.
- 2 Noises and smells greet them.
- Walking through the streets, ② noises and smells greet the tourists. This means that the noises and smells are walking! Instead, you must keep the same subject for both clauses, or use time words such as "while":

Walking through the streets, tourists are greeted by noises and smells.
While the tourists walk through the streets, noises and smells greet them.

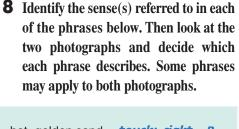
- **5** Link the sentences below starting each sentence with the correct form of the word(s) in bold.
- 1 The castle **dominates** the skyline. It is built of local stone.
- 2 The museum was opened in 1939. It is visited by thousands of people every day.
- 3 The temple is surrounded by trees. It is difficult to see from a distance.
- **4** Greater London **covers** 610 square miles. It is the largest city in Britain.
- 5 The monument was **erected** in 1919. It is a memorial to those who died in World War I.

- **6** Correct the following sentences as in the example.
- e.g. Sinking behind the mountain, I watched the sun fill the sky with red. (WRONG) Sinking behind the mountain, the sun filled the sky with red. (CORRECT)
- OR As I watched the sun sinking behind the mountain, it filled the sky with red. (CORRECT)
- 1 Stretching into the distance, we were amazed by the length of the queue.
- 2 Squeezing your way onto the packed bus, the other passengers press even closer together to make room for you.
- 3 Shuffling towards the supermarket's busy tills, heavy baskets hang from the shoppers' tired arms.
- 4 Standing squashed among the screaming fans, the roar of the enormous crowd was deafening.
 - Descriptions of places often include subjects such as a <u>popular restaurant</u>, a <u>busy market</u>, etc. In a description of this sort, you should describe both the place and the activity (people, cars, commotion, etc). You may describe details relating to the **senses** (sight, hearing, smell, touch and taste) to suggest **mood** and **atmosphere** (e.g. The bazaar is a riot of exotic smells, dazzling colours and a deafening babble of voices ...).
 - In order to describe a human scene you will need to use a variety of words and phrases relating to crowds (e.g. busy, crowded, bustling, etc) and activity (e.g. customers gueue up, passengers rush to the train, etc).
 - **7** Read the following descriptions, underline the phrases which refer to the senses and identify each sense. What tenses are used in each description? Why?

A The market buzzes with the sound of women's voices, while the smells of fresh fish, vegetables and spices fill the hot, humid air. Crowds of shoppers jostle each other as they squeeze past the displays of goods, voices grow louder as the people haggle over prices, and the clang of metal bowls and boxes rings through the market.

B A faint smell of crushed grass wafted up from the court as the hot sun beat down on the crowd watching the players. The silence was punctuated by the rhythmic sound of the tennis ball and the muted gasps of the spectators; then, suddenly, the crowd surged to their feet with a roar.





hot, golden sand touch; sight - B hum of laughter and voices clinking glasses colourful sails strong odour of fish mouth-watering plates of food cries of seagulls warm sun on white buildings splash of breaking waves salty water



9 Now read this description of photograph A and use the notes above with further details of your own to write a similar description of photograph B.

Approaching the central square, you could hear the hum of laughter and voices, along with the clinking of glasses from the outdoor cafés and restaurants. There was a friendly, relaxed atmosphere as the tourists enjoyed their midday meal. Busy waiters bustled to and fro carrying mouth-watering plates of food, against a picturesque background of bright sun shining on the white buildings.

- **10** In the skeleton sentences below, the word underlined is the main verb of the sentence. Write each as a complete sentence as in the example.
- e.g. Stand | top | hill | massive fortress | dominate | city Standing at the top of the hill, the massive fortress dominates the city.
 - 1 Palm trees / sway / gentle evening breeze / <u>frame</u> / sun / set / horizon.
 - 2 Stand / top / cliffs / you can / hear / waves / crash / rocks below.
 - 3 Line / cobbled street / be / row / terraced houses / design / John Wood.
- 4 Surround / mountains / all sides / city / <u>look</u> / as if / be in / enormous bowl.

When describing a **monument**, you should include factual information (age, size, reason built, etc), a description of the surrounding area and comments/feelings. Do not include information about sights, facilities or activities.

11 You will hear part of a TV documentary describing Nelson's Column. Listen and complete the notes below. Then, looking at your notes, describe the monument.

Factual Information

- Built: 18..... 18.....
- Size: the column stands metres high
- Reason: commemorate

Nelson's at the Battle of Trafalgar

Surroundings

- the column stands at the centre of Trafalgar Square in the heart of
- the square is the site of a beautiful, the National and other impressive buildings
- at street level the column is flanked by fourlions

Comments/Feelings




12 Look at the brief description below. What is the topic of each paragraph? Circle the location verbs used in the description and underline the words/phrases used to express impression/opinion.

The construction of the monument on Mount Rushmore began in 1927 and finished in 1941. The memorial, which attracts over two million tourists every year, commemorates four former presidents of the USA and consists of four heads carved out of granite, each standing sixty feet high.

Situated in the Black Hills of South Dakota, the memorial stands out from the mountainside which rises high above the surrounding farmland, and can be clearly seen from a far distance.

To Americans, the spectacle of these massive heads is a powerful reminder of their country's historic glories and achievements, while foreign tourists are struck by the strange sight of these dignified faces lending a human form to the bare mountain scenery.



13 Using the text in Ex. 12 as a model and your notes from Ex. 11, write a description of Nelson's Column, in about 200 words.

- 14 You will hear two friends talking about a particular place. Read the questions, then listen to the cassette and answer them. Looking at your answers, talk about the place, then write a description of it.
- 1 What place are they talking about?
- 2 Where is it?
- 3 How old is it?
- **4** What is it built of?
- What is it built of:
- 5 How many rooms are there?6 How does he feel about the place?

CHARACTERISTICS OF FORMAL AND INFORMAL STYLE

Descriptions of places can be written in a formal or informal style depending on whom they are addressed to and how the writer wants to present the description. For example, a description of a place you visited in a letter to a friend of yours would be informal, whereas a description of a place issued by the Tourist Authority in order to promote the place would be written in a formal style.

Formal style is characterised by an impersonal non-emotional way of expressing your ideas, frequent use of the passive, non-colloquial English and complex sentences. Short forms are acceptable only in quotes.


Informal style is characterised by a personal, emotional and chatty way of expressing your ideas and use of colloquial English (idiomatic expressions), idioms and short forms.

Compare the examples: —The cottage, once inhabited by a famous poet, was built atop a steep, rocky hillside overlooking an idyllic landscape of lush fields divided by ancient dry stone walls. (formal) — My dad's cottage is out of this world as it's right on the top of a hill and looks down on gorgeous green fields which are split up by old dry stone walls. (informal)

15 Which of the following extracts is a formal description and which is an informal one? Why? Where has each extract been taken from?

Corfé Castle

The medieval castle of Corfé is perched high on a hill overlooking the small community below. The ruins stand as a reminder of the English Civil Wars when the castle was dismantled by Parliamentary forces in 1646. Today, visitors are attracted by the opportunity to marvel at the splendours of a bygone age, and leave behind, for a moment, the cares of the modern world.







Stonehenge

I have to admit I was a bit disappointed when I realised Stonehenge isn't like it looks in the pictures. I mean, you imagine it being sort of lonely and isolated, but actually there are tourists everywhere. We couldn't go right up to it either because it's surrounded by a fence. Even so, it was pretty impressive. How those ancient people moved such huge stones is anybody's guess, but they certainly made an amazing structure! I felt tiny standing there.

Expressing Impressions & Reactions

- You can express *positive* impressions of a place by:
 - a using a variety of adjectives such as: awe-inspiring, breathtaking, delightful, elaborate, eye-catching, exquisite, majestic, outstanding, overwhelming, picturesque, quaint, spellbinding,
 - superb, tranquil, etc
 e.g. The castle, standing at the top of the mountain overlooking the city, is
 awe-inspiring.
 - **b** using a variety of **present or past participles** from such verbs as: amaze, astonish, astound, impress, inspire, overwhelm, refresh, stimulate, etc e.g. I **was/felt astounded** at how **beautiful** Florida is in winter.
 - ... the **astonishing** image of children pulling rickshaws.

 c using a variety of **nouns** in expressions such as:
 to my amazement/astonishment/delight/surprise/etc
 - e.g. To my delight, the place had kept its character.
- You can express negative impressions of a place by:
 - a using a variety of adjectives such as: barren, bleak, derelict, dilapidated, disreputable, inhospitable, neglected, squalid, etc
 - e.g. The building was in a dilapidated state.
 - **b** using a variety of **present or past participles** from such verbs as: *depress, disappoint, dismay, terrify, shock, etc*
 - e.g. ... the disappointing view of the unsightly housing.
 - **c** using a variety of **nouns** in expressions such as: to my disappointment/surprise/etc
 - e.g. **To my disappointment**, the once-tranquil village had turned into a crowded tourist resort.
- 16 Choose the most appropriate word from those given in brackets, and put it into the correct form to fill in the gaps in the following sentences.

e.g. Rio is a <u>thrilling</u> place to visit, with its riotous colours and raucous noise. (thrill/relax/refresh)

	(<u></u> , 2000)
1	To the of most visitors, the caves in the area cannot be visited, as they have been declared unsafe. (disappoint/delight/impress)
2	Several old, traditional houses have been converted into quaint pensions which tourists find (horror/delight/depress)
3	Visitors are during the trip up the steep mountain path, but the view makes it worthwhile. (puzzle/terrify/offend)
4	It is to see how quickly the area where I grew up is being spoiled. (shock/excite/inspire)
5	The enormous ancient structures strike people as, since even using modern equipment they would be difficult to construct. (amuse/dismay/amaze)

17 Read the brief descriptions below, and replace each of the underlined words or phrases with the most suitable word from the list given.

Description A

abandoned, bleak, cramped, miserable, run-down

The row of (1) empty houses along the bank of a stagnant canal present a (2) sad picture. When lived in, they were (3) too small, filthy and in need of paint. Now they are (4) old and broken, their windows boarded over and fences sagging. The landscape in which they stand is (5) empty and ugly; behind the canal and ruined houses stretch flat fields with no trees or grass.

Description B

astonished, enormous, exquisite, imposing, tranquil

Visitors to the cathedral are usually (6) <u>surprised</u> at the (7) <u>impressive</u> elegance of its size and proportions. The (8) <u>very big</u> stained-glass windows with their (9) <u>wonderful</u> centuries-old pictures flood the interior with soft light and colour, creating a (10) <u>peaceful</u>, <u>quiet</u> atmosphere.

Now replace each of the ten words you have just used with its synonym from the following list.

astounded, bare, crowded, deserted, depressing, dilapidated, magnificent, massive, serene, superb



Useful Language: Explaining Impressions

 Paris makes an immediate/enduring/lasting impression on all who visit it, since it is such a glamorous city.

What strikes/impresses/delights visitors about the resort most **is** its unique surroundings.

The most noticeable/outstanding feature of the palace is its golden dome.

A huge statue of a lion *is the first thing one notices* upon entering the temple.

One cannot help but be impressed/moved/struck by the natural beauty of the region.

Without doubt, the most impressive thing about San Francisco is the Golden Gate Bridge.

The thing which makes the strongest/most enduring impression is the hospitality of the locals.

I was immediately struck by the staggering number of huge skyscrapers.

One particularly marvels/wonders at the variety of attractions offered.

The first thing one notices about the house is its overgrown garden.

The reason that the area is so depressing **is that** there are so many derelict buildings.

The filthy, congested streets **confirmed my initial impression** that it was an unpleasant city.

Undoubtedly, *the thing/feature that will disappoint* any visitor *is* the lack of facilities.

18 Rewrite the sentences using the words in bold without changing the meaning.

1 When visiting Paris, one particularly marvels at the incredible architecture of the Pompidou Centre.

help

e.g. When visiting Paris, one cannot help but marvel at the incredible ...

2 What impressed me most about the entire building was the lavishly-decorated reception hall.

strongest

3 The first thing that one notices about the city is that there are so many well-preserved medieval buildings.

noticeable

4 Undoubtedly the thing that will impress you most about Sydney is the amazing Opera House.

doubt

5 What strikes visitors to Mykonos most is the perfect combination of glamour and tradition.

immediate

- 19 Read the extract below and replace the underlined words and phrases with phrases from the following list.
 - take a particular delight in
 - the thing which makes the strongest impression
 - here one has the leisure to appreciate
 - few visitors can fail to be charmed by
 - to sum up
 - furthermore, one cannot help but wonder at
 - gives the impression of being
 - hustle and bustle
 - combines the spirit of a community with a well-deserved respect for nature
 - paid them the compliment of

Describe a place in the countryside and explain why it is worth visiting.

Concerning Littlewood village itself, (1) what you notice is the hospitality of the locals. (2) Everyone enjoys the welcoming smiles and the genuine interest that the villagers show in anyone who has (3) bothered visiting their small community. It is as if they (4) really like sharing their charming village with outsiders.

(5) Also, anyone would like the natural beauty of the region. Sheltered from the outside world by the hills which surround it, the village (6) seems untouched by the technological age and the (7) noisy hurry of modern towns. (8) You can enjoy the late afternoon sun glistening on the river or shining through the autumn leaves, and realise that this is a very special place.

(9) So, Littlewood (10) is a place with nice people and scenery. For anyone who wants to escape from the pressures of modern life for a while, it is well worth a visit.

20 Read the following description. Then, using the notes below, rewrite it in a formal style. Start like this. *Toronto is a truly impressive city* ...

Toronto is a really great city! There are so many places for you to see and things to do that you'll hardly have time to rest while you're there.

One of the things that will immediately impress you is the architecture of the buildings. It's definitely a sightseer's paradise. You can go up the CN Tower, which is one of the tallest buildings in the world, and you



can have a wonderful dinner in the revolving restaurant at the top of the Tower. What a view! You'll be able to see the whole of Toronto. You can also visit the Casa Loma, which is just like a fairy-tale castle. A millionaire built it at the beginning of the century. The Skydome is another place that you'll find amazing. It's an ultra modern sports stadium that has a roof that opens and closes, so matches or concerts don't have to be called off when it rains or snows!

NOTES: - impressive city

- an ideal place for those ...
- impressive architecture
- one place especially worth visiting ...
- visitors can enjoy dining ...
- spectacular view of ...
- resembling a castle
- built at the turn of the century
- retractable roof
- events are held all year round
- Certain techniques can be used to make your description more vivid. You can start or end your description by:
- using your senses to describe the weather, surroundings, etc
- using direct speech
- asking a rhetorical question (a question which doesn't need an answer)
- creating mystery, suspense or anticipation
- · addressing the reader directly
- describing people's feelings about or reactions to the place, building or monument
- using a quotation (e.g. As Ernest Hemingway once said, "Paris is a movable feast.")
- **21** Read the following paragraphs and identify the narrative techniques which have been used in each one.
- 1 "Yes, it's been empty for years," the man said as we stood outside the old one-room schoolhouse. Some of my earliest memories are associated with that place, and it seemed a shame that the big room no longer rang with the voices of happy children.

- 2 I shivered in the chill, damp air as I entered the old one-room schoolhouse. It smelt of mildew and dust, and I could see stains on the walls where the rain had come through the roof. This abandoned place had once been the scene of lively lessons for twenty children, including myself.
- 3 Standing outside the door of the abandoned one-room schoolhouse, I heard a strange noise coming from inside. I knew it had been empty for years but I seemed to hear the sound of children's voices. Holding my breath, I pushed the door open.
- 4 How many people have had the opportunity to be educated in an old one-room country schoolhouse? When I went back to visit my old school, which is now no longer used, I suddenly realised how lucky I had been, and what an influence the place and its surroundings had had on my life.
- 5 Everyone who went to the old one-room school in my village feels the same way about it. They all remember the time they spent there as the best years of their lives, and I believe the place itself had an influence on this feeling.
- 6 You may have attended a big, inner-city school with a library, labs, a gymnasium and all the facilities considered necessary for a good education. In that case, you cannot imagine what it is like to go to a tiny one-room school surrounded by green, rolling countryside.
- 7 Shakespeare's description of "the whining schoolboy ... creeping like a snail to school" certainly does not apply to me in my schooldays. I attended a one-room country school and, as I remember it, going there was always a pleasure. I think this was partly due to the beauty and quaintness of the place itself.
- **22** Write possible beginnings and endings for a composition entitled "The city I admire most."

23 Read the models and give the paragraph plan. Which of the models involves narration? How do these two models differ (paragraphs, tenses, style etc)? Where would you find these pieces of writing?

Model A

Describe a visit to a famous capital city you particularly enjoyed

I spent last weekend with my friend Leo in the Hungarian capital, Budapest. Leo was anxious for me to join him for the St.Stephen's Day celebrations and I was only too glad to oblige.

After arriving at Ferihegy Airport, Leo took me on a whirlwind tour of the city so I could get my bearings. The sixteen mile journey from the airport to the city centre took us through Pest, the area situated to the east of the Danube River. We sped through streets of stunning Baroque architecture and past museums which I couldn't wait to visit. After crossing the river, via the Szecheny Chain Bridge, we entered Buda, which was officially joined together with Pest in 1873 to form the modern-day capital. I was delighted with the fantastic view of Buda Castle and the Citadel, sat atop the three hills which line the banks of the river. After I had been introduced to Leo's family, we went to explore the city together. We paused to admire Buda's cobbled streets and Gothic architecture, and visited some museums before we went back home and enjoyed a typical Hungarian meal Leo's mother had carefully prepared for us.

The next day, I had the chance to explore Budapest more thoroughly. After a brief visit to the excellent Museum of Fine Art, I went to see the animals at Budapest Zoo before sampling some more delicious Hungarian cuisine for lunch at a lovely little restaurant. In the afternoon, I went back to Buda where I was amazed to discover that the castle houses not only the National Gallery, but also the National Library and Castle Museum too. That evening, however, was certainly the highlight of my trip. After a short nap, I returned once more to Buda Castle with Leo, where we watched the extravagant fireworks display held to celebrate St. Stephen's Day.

I spent an interesting couple of days in Budapest and managed to soak up a lot of Hungarian culture and history thanks to Leo and his captivating stories. Although I only spent a short time there, I feel I left Budapest with a vivid insight into Hungarian life.



Model B

Describe a famous capital city

Budapest, the Hungarian capital, is situated on the glorious Danube River in western Hungary. Before amalgamation in 1873, the site was home to two separate towns, Buda and Pest, located on either side of the river. The city's fascinating variety of architectural styles brings its long and turbulent history alive for the visitor, and because of this it is a fabulous location for a trip into the past.

Once you have arrived in the city centre from nearby Ferihegy Airport, take a tour round the entire city so you can find your bearings and get a taste of this fantastic city's atmosphere.Buda, which can be reached by means of the cheap and efficient underground train or the Szecheny Chain Bridge, is the oldest part of the city. First settled in the Middle Ages, its cobbled streets and Gothic houses are dominated by the recently-restored Buda Castle and the Citadel on their imposing hilltop sites. The castle is definitely worth visiting, as it houses the National Library, the Castle Museum and the National Gallery. Across the river, in Pest, you will find stunning examples of Baroque architecture and a number of fascinating museums. Impossible to miss is the Millennium Monument, a striking colonnade displaying statues of Hungarian kings and leaders, along with a huge statue of the archangel Gabriel surmounting a 188-foot-high central column.

But Budapest is not just a place to look at. There are excellent shopping facilities, a fascinating zoo, and plenty of theatres and concert halls offering fine performances. You can end your day by having a delicious meal in one of the many traditional restaurants and, if you are lucky enough to be in Budapest on St. Stephen's Day, you can witness the stunning firework display which is held on the Citadel.

All in all, Budapest is a delightful city which embodies centuries of the Eastern European past. Its fascination is partly due to the Hungarians' resourcefulness, a quality necessary to ensure the survival of a city which has had to be rebuilt so many times. Budapest is well worth a visit at any time of the year.

Interpreting the topic

Various composition tasks ask you to describe a place, building or monument; however this description may be only **one part of the composition**. Composition tasks often ask you to describe a place, building or monument and to **explain** why you have chosen it, why it is important, etc.

In order to complete such a composition task successfully, you should interpret the instructions carefully and choose the aspects which are most relevant to the particular question.

e.g. "Describe a place you have recently visited and explain why you would like to visit the place again in the future."

In answering this question, you should describe the place using narrative style. Past tenses are required. You should also give reasons why you would like to visit the place again, supporting them with justifications.

- Certain questions may ask you to compare and contrast two different places, buildings or monuments. Alternatively, you could be asked to describe the ways in which a place has changed over a period of time.
 - e.g. "Describe two places you have been to on holiday which were very different from each other. Say which you liked better, **giving reasons** for your choice."

This composition task requires a brief description of the two places, then a comparison of them using suitable linking words and expressions in order to explain the reason why you liked one more than the other.

- Remember to start each paragraph with a topic sentence which summarises what the paragraph is about.
- **25** Read the model below and give the paragraph plan. Then underline the topic sentences. What tenses have been used? Why? Finally look at the highlighted adjective-noun combinations, then close your books and try to remember as many as possible.

Describe a town or city you have visited and explain why you found it particularly impressive

Situated on two rivers near the Yorkshire Moors, York is a fascinating and **memorable place** to explore. My first visit there was organised while I was in my last year at school. Since it was a history trip, York seemed to be the best choice as it is such a **well-preserved city** which has been of **historical importance** for nearly two thousand years.

Surrounded by high, medieval stone walls, the old part of the town is like a journey back in time. As you wander through the maze of **busy**, **narrow streets**, you cannot fail to be struck by the quaintness of the **irregular**, **half-timbered houses**. Rising above these and dominating the skyline are **breathtaking examples** of medieval and Gothic architecture.

Of the many things York has to offer, there are several which stand out in my mind. York Minster, in particular, with its intricate stonework and **stained-glass windows**, is an **awe-inspiring sight**. There are museums of all kinds, including a railway museum and Jorvik Viking Centre, where visitors can learn more about the individual periods of the city's rich history. Finally, the many tea-rooms, coffee-shops and restaurants, each with its own brand of charm, are ideal places to

24 Read the following topics and underline the key words. Which tenses should you use? What information will you include in each paragraph?

- 1 Describe the centre of your town or city during the Christmas season.
- 2 Describe a restaurant in your neighbourhood which you would highly recommend, giving reasons why it is worth going to.
- **3** Describe a popular park in the area you live in as it is on a pleasant Sunday morning.
- **4** Describe a place of historical significance, explaining why it is important.
- 5 Describe a visit to a famous place and explain why it is so well-known.
- 6 Describe how you think your town will have changed in fifty years' time, giving reasons why you think these changes will have occurred.
- 7 Describe a new shop in your town which you feel will be successful, giving reasons for your opinion.

relax for a while and take in the atmosphere.

One thing that makes York unique among English towns is the care with which it has been preserved. There are few cities where such attention has been

paid to detail in an attempt to preserve

the authenticity of the many historic buildings. Medieval and Gothic structures have been painstakingly restored and the present residents seem to share a sense of pride in the splendour of their surroundings.

York is also notable for the fact that it has managed to incorporate modern life into such a **historic setting**. Shops and offices offer a full range of goods and services while still maintaining the charm and dignity of a bygone age. All the usual twentieth century requirements are catered for in an atmosphere reminiscent of a time when the pace of life was much slower.

The combination of ancient and modern held such a fascination for me during that first visit that I have been back many times since, each time discovering something new.

Making comparisons

To compare places or buildings you can use:

- (just/nearly) as ... (positive degree) ... as e.g. In those days the main streets were just as congested as they are today.
- the same as e.g. The cottage was the same as it had been fifty years before
- (relatively/considerably) less ... (positive degree) ... than e.g. The new buildings are considerably less ornate than the old ones.
- (much/far/considerably) more + adjective/adverb + than e.g. The northern area is more picturesque than the eastern area.
- (by far) the most + adjective e.g. Hill Manor is by far the most elegant hotel in the region.
- comparative + and + comparative e.g. The streets are becoming dirtier and dirtier.
- the comparative ..., the + comparative e.g. The further south you travel, the warmer it becomes.

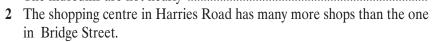
26 Rewrite the following sentences without changing the meaning.

e.g. The castle was renovated and is now much more impressive than any other in the region.

After being renovated, the castle is now by far the most impressive one/castle in the region.

1 Some of the archaeological sites are fascinating, whereas the museums are rather uninteresting.

The museums are not nearly



The shopping centre in Bridge Street hasn't got

3 As the population of the city grew the number of schools and hospitals being built increased.

As the population of the city grew, so

4 The Anderson Sports Centre has better equipment than the Pollock Centre.

The Pollock Centre is not

5 The layout of our old flat was very impractical in comparison to the layout of the new flat.

The layout of our new flat is far



Useful Language

To show similarity: it looks (very much) like/(very similar to, it has the same/similar/ identical ..., it resembles ..., the places are alike/similar ..., both ... and, neither ... nor

e.g.**Both** Nice and Cannes are cosmopolitian resorts.


To show contrast: it is unlike ... in that, it differs from ..., they differ in that ..., they are different as/because ..., the (main) difference between ... and ... is ..., compared to ..., not only ... but also, although, even though, though, despite, in spite of, whereas, while, but, however, on the other hand, on the contrary, as opposed to, in contrast (with), however, yet, but, even so, still, nevertheless.

e.g.**Compared to** Paris, Rome is much warmer during summertime.

27 Rewrite each sentence using the word in brackets without changing the meaning.

- 1 Both Blackpool and Brighton have a promenade on the sea front. (alike)
- 2 The new government buildings are very different from the old ones as they are modern and lavish. (compared to)
- 3 The house I grew up in looked almost the same as all the others in the street. (similar)
- 4 In the winter the resort is deserted, whereas in the summer it is swarming with tourists. (in contrast)
- 5 The two areas differ in that one is residential and the other is industrial. (difference)
- 6 The new school is very much like the old one both in design and size. (resembles)
- 7 Mario's restaurant is small and crowded, yet it is more popular than the others with the locals. (Despite)

- **28** Read the model and underline the phrases showing comparison/contrast, then match the paragraphs with the paragraph descriptions. How does this paragraph plan differ from the one shown on p. 18?
 - a change 1 and result
 - **b** comments/feelings
 - c description of street as it used to be
- d change 2 and result
- e name of street and when writer lived there
- **f** description of street as it is now
- 29 Look at the notes below, then, using words/phrases from the tables on p. 29 compare and contrast the two towns.
- e.g. Town A is full of modern buildings whereas Town B is a mixture of old and new buildings.



full of modern buildings
plenty of green space
large population
limited educational facilities
wide range of shops
many wealthy people
many things to see and do



Describe the street you used to live in when you were young and how it has changed, explaining how you feel about those changes

I lived on Rose Street until I was eleven, when my father got a better job and we could afford to move to a nicer part of town. Nevertheless, I still felt attached to my old home until I returned there ten years later, only to be astounded by the way it had changed.

Rose Street, as I remembered it, was a warm, neighbourly place. Although some of the ageing blocks of flats were in need of renovation, they were clearly in a much better state of repair than those in other parts of the town. It was also a considerably safer place to live, with relatively little crime compared to other areas. There were only a few shops in our street; a busy launderette next door, a small corner shop run by a jolly man called Mr Braithwaite and a greengrocer's.

Today, however, the street has changed beyond recognition. Most of the old buildings have been torn down and replaced by newer, more spacious constructions, each one fitted with security cameras. Unlike before, there are no children playing in the streets — a sign that the crime rate is higher and that people are more cautious. In addition, there are now shops on the ground floor of nearly every block, which makes the street seem like one in the town centre.

What I liked most about Rose Street before the changes was that there seemed to be much more community spirit. A friendly chat or a piece of advice was never far away, and I am sure people felt closer then than they do now. The sense of belonging and the fact that everyone knew each other helped ensure that daily life was relatively peaceful and secure.

Nowadays, because people are more and more isolated, the heart of the community appears to have gone. It must be said, however, that the living conditions and the general appearance of the area have improved greatly. Not only is the architecture much more pleasing to the eye, but the streets and public areas are considerably better maintained than they used to be.

6 Still, I have mixed feelings about these changes. I believe that Rose Street was a better place to live ten years ago, since a sense of security and community is much more important than appearance or convenience. I would love to see Rose Street again as it used to be.

30 Read the model and correct the highlighted words. Write S for spelling, WO for word order, G for grammar, or WW for wrong word then give the paragraph plan. What tenses have been used? Why?



Describe an area of the town you live in which you believe will change in the near future and explain in what ways it will become different

Allenby, one of the most run-down areas of town, is located to the south of the town centre, close to the canal. It used to be occupied by the cotton industry, but the mills were closed down many years before and most of Allenby has lain derelict since then.

The general impression of the place is one of neglect and emptiness: broken glass, a little stray cats, rubbish blown by the wind. Most of the stone buildings have turned almost black over the years, giving them a sombre, and in some cases, quite forbiding appearance. This is especially the case at night when the streets are unlighted and deserted.

The structures that most catch the eye are the big old mills and warehouses. These towering shapes are punctuated regularly with row upon row of high windows. Being such huge, they would have dwarfed the hundreds who once worked inside, but now they are empty and not even the old machinery remain. The nearby houses, in contrast, are tiny dilapidated terraces, all the same more or less.

Recently, however, the town council has released plans to clean up Allenby, following the successful development of similar areas in cities such as London and Liverpool. The mills and warehouses will transformed into airy open-plan apartments and galleries, while bar and restaurant owners will be encouraged to invest in the terraced houses along the canal. This transformation will undoubtedly draw an up-market crowd, as more and much people seem to be showing an interest in the areas distinctive architectural and industrial past.

In the addition to this, the council has also promised to revamp the canal and it's tow-path in an attempt to help Allenby shed its reputation for being a magnet for dangerous and shady characters. As a result, the area is bound to attract business and Allenby will be able to develop a cleaner, safer and all together more appealing image.

If the example of London's riverfront properties are anything to go by, the redevelopment of Allenby will certainly revitalise the area and ultimately enhance the image of the town as a whole.

DISCUSS & WRITE

- **31** Look at the following composition task instructions and answer the questions below.
- a) Describe a well-known landmark in your country and explain why it is famous.
- 1 What are the <u>key words</u>?
- 2 Which landmark in your country would you choose to describe?
- **3** What particular features of this landmark would you choose to describe?
- 4 What reasons can you think of that make the landmark famous?
- 5 What would a suitable paragraph plan for this task be?
- b) Describe two areas of the town or city you live in which are very different from each other, and explain why they are so different.
- 1 What are the key words?
- 2 Which two areas of your town would you choose to describe?
- 3 What elements would you include in order to show how these two areas differ?
- 4 What words would you use to compare/contrast these two areas?
- 5 What would a suitable paragraph plan for this task be?
- **32** Choose ONE of the composition tasks above, and write a complete paragraph plan with notes. Then write the composition in 300 to 400 words.

Successful Writing PROFICE

Successful Writing Proficiency provides a

thorough preparation for the different types of writing necessary for students at advanced levels. The book focuses on the needs of students wishing to sit the Cambridge CAE and CPE examinations as well as any other examinations at a similarly advanced level and prepares students to write all types of composition, including descriptive, discursive, narrative, reports, articles, letters, transactional letters and reviews.

Each unit starts with a listening activity to stimulate the students' interest. The lead-in is followed by theory, plans and full-length model compositions which help students produce successful pieces of writing.

Successful Writing Proficiency is accompanied by a separate **Teacher's book** and an audio CD.

Components

Successful Writing Proficiency
Successful Writing Proficiency Teacher's Book
Class Audio CD

